

4/8/12-bay Turbo NAS Series

TS-x31XU

Cost-effective, integrated dual-port 10GbE SFP+ NAS with ARM® Cortex-A15

Annapurna Labs Alpine AL-314 quad-core 1.7GHz processor, and 2GB/4GB RAM



- Centralized data management, file sharing, and Hybrid Backup Sync advanced backup tool
- Advanced hardware encryption engine for accelerated encryption performance
- Quickly locate files with Qsirch, a full-text search engine

TS-1231XU / TS-1231XU-RP

Storage expandable with two 12-bay UX-1200U-RP or 8-bay UX-800U-RP expansion enclosures











The powerful, quad-core TS-x31XU series includes two 10GbE SFP+ ports to fully support 10GbE high-speed networks at a budget price with maximized ROI. The TS-x31XU series provides versatile all-in-one functionalities and unique features including VJBOD (Virtual JBOD), which introduces an economical way to utilize unused NAS storage space for expanding the storage capacity of other QNAP NAS, and Container Station, which allows you to rapidly develop and deploy Internet of Things (IoT) apps. The TS-x31XU series is a cost-effective storage solution designed for growing businesses looking for backup, restoration, private cloud, storage for virtualization, and to future-proof their IT infrastructure for 10GbE networks.


- » 10GbE readiness, SSD cache, and hardware-accelerated encryption engine
- » VJBOD allows using the _model_ to expand the storage capacity of other QNAP NAS
- » Containerized virtualization and IoT app development with Container Station
- » Build a private cloud to centrally organize & manage files and backup tasks
- » Secure access with VPN Server & VPN Client
- » Quickly find files using a real-time, natural search with Qsirch
- » Scalable design allowing the connection of two QNAP expansion enclosures (UX-1200U-RP) to increase the total storage capacity up to 28 drives

Quad-core 1.7GHz CPU with hardware-accelerated encryption and up to 16GB RAM

The TS-x31XU series is equipped with a quad-core 1.7 GHz ARM® Cortex-A15 processor with 2GB/4GB DDR3 RAM (upgradable to 16GB), SATA 6Gb/s, two 10GbE SFP+ LAN ports as well as two Gigabit LAN ports, and an PCle expansion slot for an additional Network Interface Card (NIC). The TS-x31XU series's hardwareaccelerated encryption engine provides unmatched encryption performance in its class, up to 340 MB/s with AES 256-bit full NAS volume encryption, boosting system performance & security while ensuring the safety of sensitive business data stored in the TS-x31XU series.



Windows File Transfer (2 x 10GbE) 1200 900 § 600 620 300 Windows Windows



Tested in QNAP Labs. Figures may vary by environme


TS-431 NAS O S : OTS 4 3 1

Volume type: RAID 5; 8 x INTEL SSDSC2BB240G4 SSDs: NAS and PCs are connected

Client PCs: Intel® Core™ 17-4790 3.60GHz CPU; DDR3L 1600Hz 16GB; Seagate 500GB HDD; Intel Gigabit CT(MTU 1500); Windows® 8.1 64bit: Multiple PCs via a switch.

High efficiency with multiple LAN ports

The NAS series supports multiple port-trunking modes, enabling IT administrators to set up link aggregation to increase total data transmission capability. Failover and dual IP are also supported to ensure continuous system operations. The supported port-trunking modes include: Balance-rr (Round-Robin), Active Backup, Balance XOR, Broadcast, IEEE 802.3ad, Balance-tlb (Adaptive Transmit Load Balancing) and Balance-alb (Adaptive Load Balancing).





SSD cache acceleration

The NAS supports SSD caching to greatly boost the IOPS performance of storage volumes to increase operational efficiency. It is perfect for improving the overall workflow of IOPS-demanding applications and allows the best of both cost and performance by combining SSDs with HDDs.

High reliability design ensuring business continuity

The business-ready TS-x31XU series is designed to provide 24/7 operations and services. The support for comprehensive RAID configurations and hot-swapping allow for replacing hard drives without service interruption. QNAP's advanced RAID recovery technology also helps if any healthy drives are accidentally removed from a degraded RAID volume. The system can be recovered by reinserting the wrongly-removed hard drives so the data can still be accessible. The NAS delivers high reliability and efficiency with support for multiple port-trunking modes including fail-over support. The TS-x31XU-RP series also features a hot-swappable redundant power supply to ensure maximum system uptime.



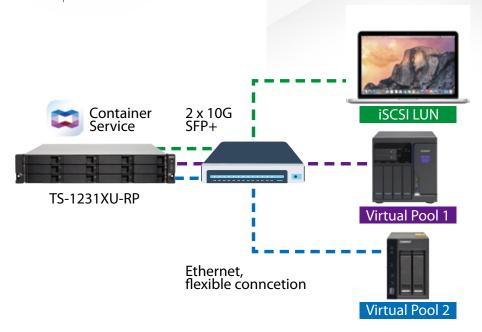
Redundant Power Supplies

Share Storage Space with Multiple NAS via Virtual JBOD

QNAP VJBOD (Virtual JBOD) allows you to share unallocated storage space of one NAS with other NAS and allow those NAS to use the space as local drives. Through an Internet connection, Virtual JBOD not only allows you to establish a backup connection, but also to expand storage space online, allowing you to maximize the storage space utilization of all of your NAS.

Use a NAS as an application server and expansion unit at the same time

Virtual JBOD allows you to transfer unallocated space from one NAS into a Virtual Disk and insert it into another NAS, while at the same time the first NAS can continue hosting containers or virtual machines. With another QNAP NAS you can gain extra QTS functions as well as a flexible expansion unit.



You can currently only expand the storage space of the following models with Virtual JBOD: X89, X82, X80, X79, X71, X70, X63, X53, IS-453S, IS-400. All of the involved NAS must be using firmware 4.2.2 (or newer).

Share storage space online

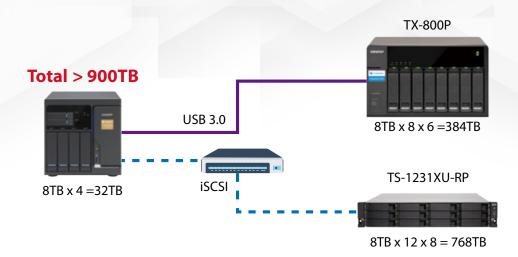
Virtual JBOD provides numerous advantages compared to using a conventional expansion unit.

	TS-x31XU series Virtual JBOD	UX-800U-RP Traditional USB3.0 JBOD		
QTS	Yes	Not Have		
Interface	Ethernet (1Gb and 10Gb) and more	N/A		
Connection Count	Multiple NAS	One NAS, and limited to port number		
Connection Method	Ethernet	USB		
Backup Connection Support (Port Trunking)		Not Support		

Virtual JBOD does not currently support directly expanding a local storage pool.

Exceed the limits of conventional expansion units

Every QNAP NAS that supports the iSCSI service and Storage Pools can be used as a Virtual JBOD. Using the TVS-682T as an example, when used with six TX-800P expansion units it can have the raw capacity of around 400TB when used with 8TB drives. With Virtual JBOD, the raw space can be further expanded to over 900 TB by using additional QNAP NAS.

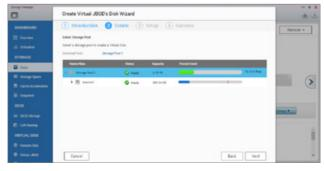


One button to setup, one interface to operate

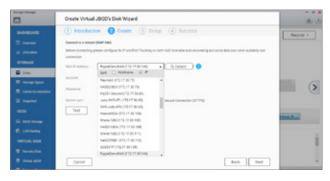
Virtual JBOD is easy to set up. After ensuring that the involved NAS can reach each other on the network, select "Virtual JBOD" in "Storage Manager" and the wizard will assist in finding the NAS, confirming usable space, creating iSCSI, and converting the storage space into a usable drive. You don't even need to log into the remote NAS.



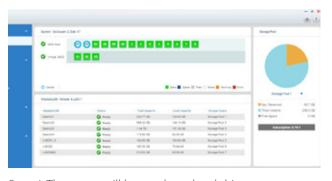
Step 1: Open the Virtual JBOD Wizard



Step 3: Confirm space usage



Step 2: Search NAS



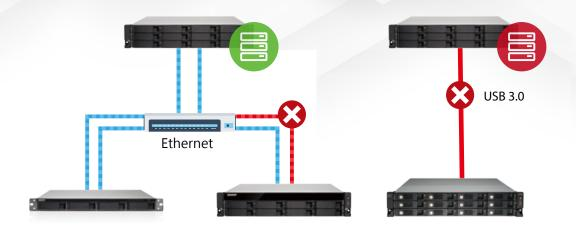
Step 4: The space will be used as a local drive.

Build high-efficiency expansion storage with a backup connection

Virtual JBOD can be used to set up a flexible configuration that traditional storage cannot match. Except from using 10GbE and a switch to build a long range but parallel connection, for upper level applications, local LUN and Virtual JBOD LUN all belong to local, and Offloaded Data Transfer will work under such deployment.

Moreover, with a Port Trunking configuration, you can use multiple Ethernet connections to connect a Host and an Virtual JBOD (except load balancing) this kind of setup also allow you to build a reliable expansion storage.

Offloaded Data Transfer (ODX) allows data transfer between two attached LUN without passing through the Client.

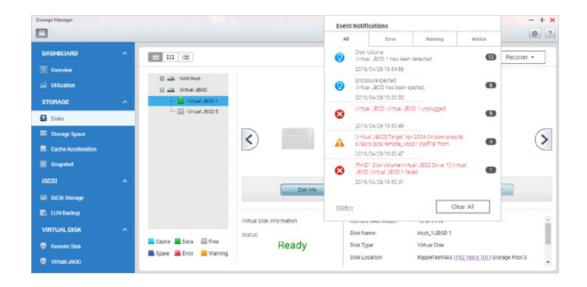


VJBOD + Port Trunking A single LAN cable disconnecting will have no affect.

JBOD Disconnecting the cable will break the connection.

Automatically recover lost connections

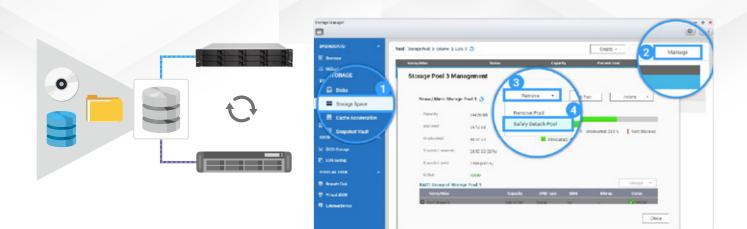
If a Virtual JBOD is accidentally powered off, loses connection or changes IP, you will receive a notification much faster than in a normal iSCSI connection, and if the configurations such as IP or iSCSI Port is not changed, the Host will also automatically reconnect to the Virtual JBOD when it return to normal.



Safely detach and relocate the Virtual JBOD online to transfer mass data

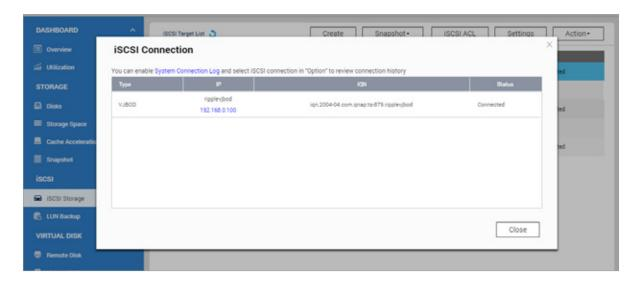
Traditional storage expansion will need IT personnel to physically manipulate cables and hardware to transfer data. Using Virtual JBOD, data can be easily and safely detached and immediately moved to another NAS. This makes it incredibly easy to transfer large amounts of data from one NAS to another.

iSCSI targets that have been used for Virtual JBOD are not recommended to be connected by multiple iSCSI initiators.



Monitor the connection status from remote NAS

The Storage Manager not only shows every detail regarding Virtual JBOD configuration and status, you can also use the iSCSI connection page on the remote NAS to check what NAS is currently using the Virtual JBOD function. Furthermore, with the independent system on the remote NAS, if the host NAS is down and the connection log is inaccessible, you can still access the remote NAS to view logs and records for easy troubleshooting.



Q'center can also be used to simplify the management and monitoring of the involved NAS.

Enjoy Virtualized Services with Container Station



Integrated LXC and Docker® for efficient containerization on your QNAP NAS

Container Station provides an agile, ready-to-use development platform for developers and system administrators to rapidly develop and seamlessly deploy projects and applications across NAS, PCs, and public clouds.

Six industry-leading functions

1: One-click installation >>>

Enjoy the benefits of software containers with one-click installation. Container Station will automatically download the application, detect the required settings, and complete the setup process.

2: Lightweight virtualization >>>

LXC is built-in to Container Station and features the most common operating systems including Ubuntu®, Debian®, and Fedora®. Download any of the 14,000 applications including databases, web servers, programming tools and its entire development suites from the Docker® Hub Registry.

4: Containers on ARM-based NAS >>>

The TS-x31XU with QTS 4.3 and Container Station is the only containerization-ready, ARM®-based NAS.

5: Operate containers from a web browser or terminal >>>

Easily create, deploy and operate containers using a web browser or familiar CLI.



3: Automated deployment >>>

Container Station automatically detects the settings and configures the instruction set, making it easy for rapid deployment.



Docker and the Docker logo are trademarks or registered trademarks of Docker, Inc. in the United States and / or other countries. Docker, Inc. and other parties may also have trademark rights in other terms used herein. Linux® is the registered trademark of Linus Torvalds in the U.S. and other countries.

6: Export/import containers >>>

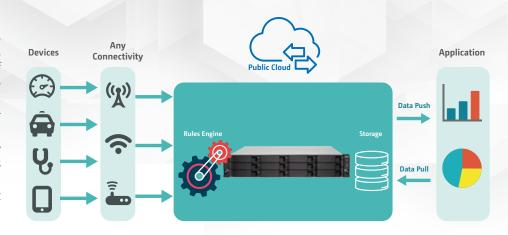
Containers can be imported and exported to/from PC's and shared folders. This enables fast container backup and migration.



Rapid Development of IoT Apps using Containers

loT architecture

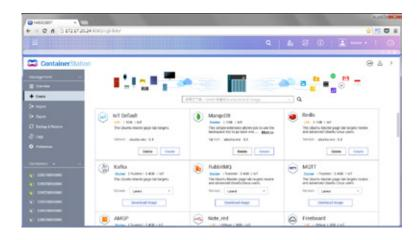
IoT architecture includes sensor, network, and application layers. The sensor layer is made up of sensors and smart devices, realtime information to be collected and processed. The network layer connects the sensor information and applications together. The application layer combines a variety of information and visualizations to fulfill different business models.





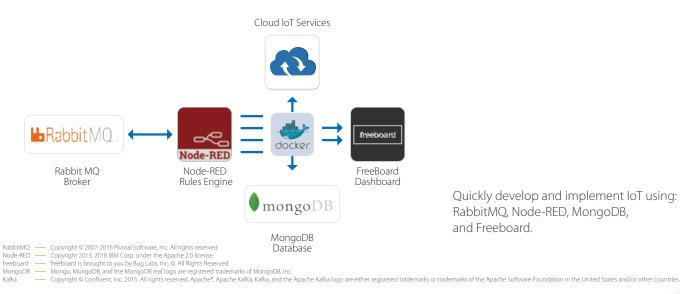
👂 IoT is based on existing technologies including sensor, network and application software. It can be easily realised by integrating and connecting all of these things.

Designed container applications for IoT



Container Station v1.5 provides recommended IoT applications, such as:

- Kafka
- RabbitMQ
- MQTT
- Freeboard
- Node-RED
- Redis
- MongoDB
- Ponte
- Dashing



Quickly develop and implement IoT using: RabbitMQ, Node-RED, MongoDB, and Freeboard.

Experience Simple and Intuitive QTS 4.3 NAS O.S.

Cloud install - Simple and intuitive NAS installation

After setting up your hardware, follow the instructions on the Quick Setup sticker to initialize your NAS. You can either visit install. qnap.com on your browser and enter the Cloud Key, or scan the QR code on the sticker with a mobile device to begin NAS initialization.



For further information, visit start.qnap.com.



Smart dashboard

System status can be easily viewed with a single click on the icon in the top-right corner of the desktop. Use the smart dashboard for an overview of important system information, including system health, hard disk health, resource management, storage space, scheduled tasks, and real-time information on the device and firmware. Drag and drop dashboard functions to the desktop to monitor them at any time. In the event of a critical failure the smart dashboard will flash and prompt the administrator to take immediate action to prevent data loss.



Browser push notifications

QNAP QTS can push notifications directly to your web browser, alerting you to system errors and warnings. With the latest system status at your fingertips, you can react immediately to rectify the situation and minimize the risk of data loss.



Only supports Chrome™ 42 (or newer) or Safari OS X 10.9 (or newer).



Comprehensive Accounts and Privileges

User home folders

With user home folders feature, unnecessary repetition of creating folders and setting permissions for each local user and domain user can be omitted for IT administrators. It saves time and efforts. All user home folders are organized in the "homes" folder that appears to IT administrators, allowing convenient user data backup. The "home" folder is designed for providing a private storage space for each user to store or back up non-collaborative files. User's home folder can be automatically mapped as a drive letter in the Windows AD environment for easy access.



Centralized access right verification

Windows Active Directory (AD) >>>

The Turbo NAS can be easily joined to Windows AD for efficient user account management. The domain users can enjoy using the same Windows AD account name and password to connect to different Turbo NAS on the local network, and IT administrators can benefit from the centralized access right verification, thus able to save precious time for other more important tasks. The Turbo NAS supports large-scale AD deployment of up to 200,000 AD users and groups.

Windows ACL

The Turbo NAS supports Windows ACL, enabling IT administrators to easily leverage the Windows system usage experience to the Turbo NAS for shared folder permission settings and access control. It allows sophisticated shared folder permission settings and thus simplifies IT management for businesses with a large number of users. By enabling Windows ACL support, the basic permission and 13 advanced permissions can be set up from the Windows Explorer and sync to the Turbo NAS shared folder permission setting. Not only sub-folder permission is supported, but also are the file-level privilege settings. In addition, the same permissions apply to AFP, FTP, File Station and Samba when Advanced Folder Permissions is enabled at the same time.



SAMBA v4 >>>

The Turbo NAS can now act as a domain controller for Windows. IT administrators can easily configure the Turbo NAS as the centerpiece of organization's domain directory service to store user account information, manage user authentication and enforce security for a Windows domain.

QTS 4.1 supports SMB 2.0 protocol to improve Microsoft Networking performance by 30-50%*. Besides, the further support of SMB 3.0 protocol for Secured Data Transmission (SDT) provides SMB encryption with secure access to data over the untrusted networks.

LDAP Directory Service >>>

QNAP's LDAP protocol support allows the Turbo NAS to be added to LDAP-based directory services, such as OpenLDAP. As a result, IT administrators no longer need to create and manage the same user account on each server within the network. Instead, users are authenticated centrally by the LDAP server, and can use the same LDAP account name and password to access any Turbo NAS that has been added the LDAP server, largely reducing IT deployment time and increasing business productivity. Furthermore, the Turbo NAS has built in an easy-to-use LDAP Server to save your costs and efforts. Simply enable the LDAP Server function, and all other LDAP-enabled devices and applications could use the Turbo NAS to centrally authenticate users and groups.



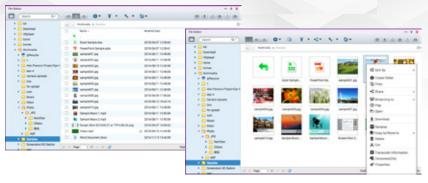
Organize and Share Files with Web-based File Station



Drag-and-drop file operations with a browser

Just like a file explorer on your PC, File Station lets you easily carry out common tasks operations such as rename, copy, move, delete and compress/uncompress. Move files from a local PC/Mac to File Station by drag-and-drop to upload the files to the NAS easily. Moreover, enable mutual sharing on a shared folder by allowing file upload to the

folder.



Stream multimedia contents

File Station supports VLC player for multimedia streaming. Just click on your photos, music and videos to directly play the contents. The slideshow display helps gather the media files in an organized manner for you to preview and play.



Remote device connection and cloud storage access

File Station supports SMB/CIFS and WebDAV remote networking protocols, so you can carr y out file management tasks from remote to local devices and vice versa from a single management window. In addition, it supports connection to six cloud services: Google Drive $^{\text{\tiny TM}}$, Dropbox $^{\text{\tiny TM}}$, Microsoft OneDrive , Box, Amazon Cloud Drive , and Yandex Disk .



Please install Connect to Cloud Drive from the App Center before connecting to cloud services

Document preview

Preview Microsoft Office files using File Station in Chrome (with the Office Editing for Docs, Sheets & Slides Chrome extension installed from the Chrome Web Store). Microsoft Office files can also be previewed in File Station using Office Online and Google Docs.



Maximize the Value of Your NAS with Productivity Tools



myQNAPcloud -Create your own cloud with easy access

Cloud access is greatly simplified in QTS 4.3 Effortlessly create your personal or private cloud by following the setup wizard. Enjoy the services of your QNAP NAS safely, conveniently, any time, from anywhere with myQNAPcloud 2.0.



CloudLink

CloudLink is a remote access service provided by myQNAPcloud and enables you to connect to your device via the Internet using the myQNAPcloud website (www.myqnapcloud.com). No complicated port forwarding settings are required: just sign in using your myQNAPcloud ID and access your data from the myQNAPcloud website. CloudLink will automatically select the best connection method according to your network environment. In addition to the web-based connection, CloudLink also enables you to connect to your QNAP device with QNAP mobile apps Qfile and Qmanager as well as the PC utility Qsync.

Optional myQNAPcloud SSL authentication

myQNAPcloud allows you to purchase and install SSL certificates to provide validated authorization as well as encrypting the connection to secure data and transactions.




File synchronization across multiple devices

Osync utility turns your NAS into a safe, high-capacity data center for file synchronization. Any file uploaded to the NAS will be made available for all linked devices, such as computers, laptops or mobile devices. Osync is especially useful for frequent travelers to manage files and always have the most up-to-date files on different appropriate multiple ways for file synchronization and group file sharing greatly enhancing the flexibility of teams.

devices. Qsync provides multiple ways for file synchronization and group file sharing, greatly enhancing the flexibility of team projects and collaboration.

Enhance management efficiency by monitoring equipment settings

The administrator can create default settings on Qsync Central Station 3.0 and also apply them to Qsync clients, which helps to not only save time and effort setting up individual clients, but also allows administrators to monitor user settings, thereby strengthening enterprise-wide IT management and file filtering control and avoiding the risk of deleting files on a QNAP NAS by mistake due to synchronization. Also, by using permission settings, administrators can flexibly adjust individual user's equipment settings, where it not only retains the above advantages, but further enhances the flexibility and convenience of the centralized management approach.



Remotely delete shared folders to prevent data leaks

In the event where a computer / device is stolen or lost, the Qsync folder can be remotely erased* to ensure that sensitive or confidential data is not accessed by unauthorized users or leaked. Once the computer / device is recovered, Qsync can easily restore the data that was deleted, ensuring the perfect balance between security and convenience.

Hybrid Cloud with Comprehensive Backup and Synchronization

Backup from computer to NAS

Windows users can install the free QNAP NetBak Replicator utility to back up files from Windows PC - entire disk drives, documents, pictures, music, videos, fonts, emails, and more – to one or multiple QNAP units. With simple clicks, you can set up real-time backup, scheduled backup and autobackup. Mac users can use Time Machine to back up files in Mac.

Local backup >>>

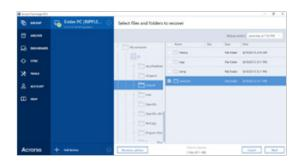
Use the One Touch Copy button on the front panel of the NAS to quickly backup data to or from external USB devices or disks.

3rd party backup software >>>

The NAS is compatible with various renowned backup software such as Acronis® True Image and Symantec® Backup Exec. Users that have adopted such backup software can immediately back up data from other sources to the NAS.



The powerful tools provided by Acronis® True Image enable you to back up system image files and all additional data. In the event of data loss, choose to recover specific files or to recover an entire system and its data, to balance Recovery Point Objective (RPO) and Recovery Time Objective (RTO) enterprise requirements.QNAP NAS with Acronis® True ImageTM makes it possible to utilize storage space efficiently while remaining entirely confident with automated scheduled backups. Additionally, Acronis True Image® licensing allows a maximum of 3 activations for one serial number. For more information on Acronis True Image®, please visit http://www.acronis.com/

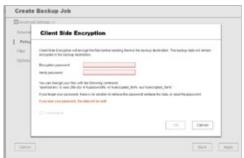


Hybrid Backup Sync

Hybrid Backup Sync consolidates backup, restoration and synchronization functions into a single QTS application for you to easily transfer your data to local, remote and cloud storage spaces as a comprehensive data storage and disaster recovery plan. You can synchronize files between the NAS and cloud storage in real time inclusion Amazon® Cloud Drive, Google Drive™, Dropbox®, Microsoft OneDrive®, Yandex® Disk, and Box®, and back up files to Amazon® S3, Amazon® Glacier, Microsoft® Azure™, Google Cloud Storage™, OpenStack Swift and WebDAV cloud services. Hybrid Backup Sync can detect sparse files to avoid backing up unnecessary data, and supports file compression backup to save storage space. There are flexible settings for concurrent file processing and multi-thread data transfer by splitting large files into smaller parts, greatly increasing the file transfer rate for greater work efficiency.

The feature of Multi-thread data transfer is not supported by WebDAV.





Full-text, Real-time Search Engine with Qsirch

A smarter and faster way to search

Qsirch uses fine-grained indexing conditions in combination with its full-text search capabilities to support searching over 6,000 file types. Powered by TF-IDF algorithm and a near real-time search engine, the Qsirch enables users to search while typing and sort through files faster and more precisely



Qsirch browser add-on for Google Chrome

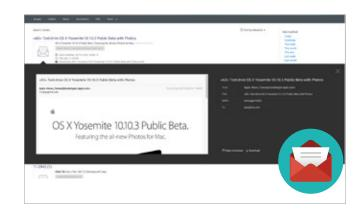
Install the Qsirch add-on to enable Qsirch from your web browser. Simply click on the Qsirch icon on the right of the address bar to search Google and your QNAP NAS simultaneously. Your Qsirch and Google search results will appear side-by-side for quick and convenient comparison.



• Chrome add-on Qsirch Helper

Content preview

Thumbnail previews for photo, videos, and PDFs makes searching and browsing through voluminous data a lot faster, while the highlighted keywords found within documents further helps you to quickly find what you're looking for.



Organization of results by criteria

Your search results can be filtered and organized by various types including photos, music, videos, and documents. Results can also be organized based on criteria such as date modified, file size, and many other standard file descriptors.



Share directly from your search results

Qsirch displays previews of your search results. Save time and share the content of your search results, directly from the previews. It could not be easier!



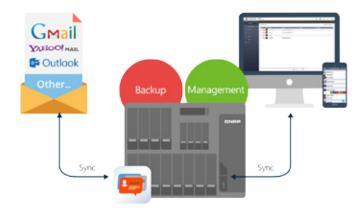
QmailAgent: a mailroom center for your private cloud

QmailAgent is an online email client that helps you manage multiple email accounts, allowing you to access all of your emails and to easily switch between different accounts. It provides complete functionality for composing, reading and organizing emails. You can even attach files, photos and documents directly from the TS-1635 when composing emails. iOS® and Android™ users can use the QmailClient app to quickly check multiple email accounts with mobile devices, and to browse & send emails using the QmailAgent on their TS-1635. You can use QmailAgent together with Qsirch, which supports searching through the .eml files stored on the TS-1635, to make searching through and managing massive amounts of emails much easier.



Qcontactz: easily manage huge amounts of contacts on the NAS

Qcontactz is a dedicated app for centrally storing and managing contact information for colleagues, business partners, family, and more. A near-limitless number of contacts can be stored on the TS-1635, with the ability to sort them into groups and to encrypt sensitive/confidential contact information. Qcontactz supports manually adding contact information and importing from multiple Google accounts, CSV files, and vCARD 3.0 files. Qcontactz can also export contacts as CSV or vCARD 3.0 files. Important and frequently-used contacts are also automatically learned by Qcontactz for greater organization, and a smart search function is provided. Qcontactz offers snapshot backups that enable you to revert to a previous version of your contacts list according to your needs. A companion app for iPhone and Android phones is also available for transferring contacts from your phone to your NAS and to remotely access all of the your contacts stored on the NAS.



Mobile Qcontactz-update your contacts through your mobile phone at anytime

Keeps your contacts information on your mobile phone updated at all times. With the Qcontactz mobile app you can import contacts from your mobile phone to your QNAP NAS in a snap. You can also set automatic sync with the NAS at a preset schedule.



Secure Your Data with Multiple Protection Mechanisms

Connection management

Allow or deny specific IP addresses or subnets to connect to the NAS. This increases connection safety by creating lists of allowed and blocked IP addresses. Servers of the blocked IP will be unable to connect to the NAS. Block a user who has stayed online for too long or logged in from suspicious IPs to enhance system security further.



Data encryption

Advanced encryption ensures the security of volumes and shared folders. Without the key, no one can access the data in encrypted folders or files.




Two-step verification

The Two-Step Verification* requires users to log in to the QNAP NAS with both their passwords and a 6-digit one-time password (OTP) generated by an authenticator app.




ᠹ This requires the installation of one of the following authenticator apps on your mobile device: Google Authenticator (Android, iOS, BlackBerry) or Authenticator (Windows Phone).



Service binding

QNAP NAS are equipped with multiple Ethernet ports, and can permit data access through every port. Service binding allows users to bind network interfaces with certain services (e.g. critical company data can be accessed only by specific personnel through specific protocol or allowed internal IPs) to enhance system security. In addition to security protection, service binding with LAN ports can ensure critical services get dedicated bandwidth.



QVPN Service - affordable virtual private network

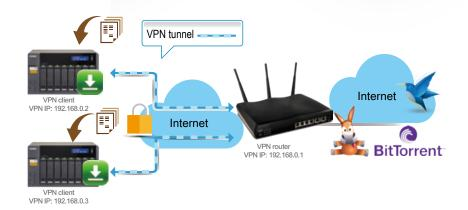
OVPN Server Services

By using the VPN service, both you or your employees can securely connect to servers or other shared resources at home or on your company's private network from any place. QQVPN Server Services in QVPN provides account and connection management capabilities, supports remote user connections, and allows you to efficiently control VPN service access. Furthermore, a VPN can help you access resources that may otherwise be restricted by your network environment.

Home computer VPN Tunnel Intranet Internet Mobile devices QVPN Server Services

QVPN Client Services

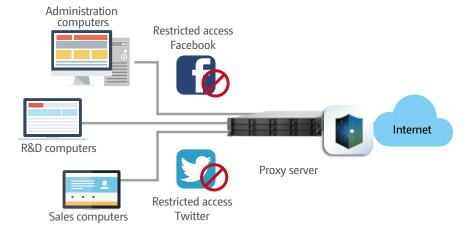
You can also use your NAS as a VPN client to be connected to the QVPN Server Services on another NAS or other QVPN Server Services. When using a download service (such as BT, eMule, Thunder), VPN connections can protect your privacy. You can also create a safe network channel for overseas support (e.g.: you can configure the NAS to be a VPN client for secure data transmission when setting up backup or other services to branch offices at remote locations).



Proxy server

The proxy server provides cache and connection controls for Internet services. For companies that need a boost to web response time and security, this application can be leveraged to make your NAS a web proxy server to protect other devices in your local network from Internet attacks. The following are the highlighted features:

- Caching: Improves response times and saves bandwidth required for web access by caching visited web content and other web resources.
- Access Control: blocks access to certain websites or restricts access for Internet connections.
- Logging: logs visits to web sites for generating statistics to aid in network management.
- Advanced Settings: In addition to the settings available via the graphic user interface, advanced settings are available to fine tune and customize your proxy server including cache settings, and enabling access without an SSH tool.
- Anti-virus: QNAP NAS integrate SquidClamav, an anti-virus designed exclusively for proxy servers. SquidClamav performs packet inspection on traffic from the proxy server to ensure non-malicious traffic. SquidClamav also supports white listing of both file types and account names enabling users to configure allowed content types and trusted connections.



Build a Robust 24x7 Surveillance System

Tiered storage for hybrid NAS and NVR operations

Empowered with a tiered storage architecture, QTS can now separately store NAS and NVR data in different storage pools that consist of dedicated hard drives. Additionally, you can designate dedicated network ports for NVR or NAS traffic to achieve the best data write/ read performance



Granular playback control

With the speed-control shuttle bar, users are able to fast forward and rewind playback by dragging the bar to find the desired capture quickly.



QNAP Qdewarp

Fisheye lenses are ideal for wide-angle scenes. With dewarping technology, users are able view detailed images without distortion. Qdewarp is compatible with every fisheye camera that QNAP supports, and enables users to de-warp images at any time point in a recording. Qdewarp supports real-time monitoring and recording playback, ensuring there are no blind spots.



Immediate alerts for events

When cameras detect motion or alerts are triggered, Surveillance Station will automatically send notifications to up to 5 email addresses.



Digital floor plan for camera locations

Uploading a floor plan to Surveillance Station enables users to map out where cameras are located. Based on alarm settings, the camera icons will then alert users to assist in decision making for appropriate action to be taken.



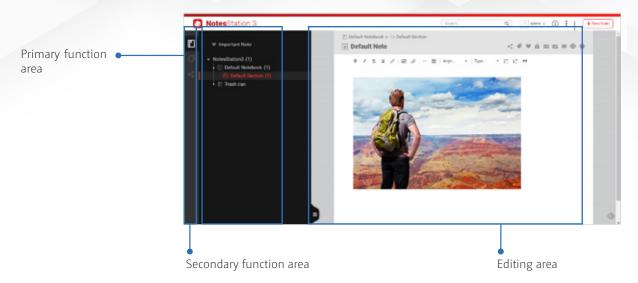
Camera Licenses

Free: 2 Max: 30



Private cloud notes collaboration platform with Notes Station 3.0

The revamped Notes Station features an optimized interface for a smoother user experience. Notes Station allows users to collectively write documents and helps users to track changes by keeping the revision history of documents. Notes Station provides useful image-editing tools, helping you create well-designed documents. You can also create sharing links to share documents in real time. Documents can be encrypted to prevent unauthorized access, and snapshot backup is provided to retain different versions of documents edited at different time periods. With its importing/exporting and full-site backup functions, Notes Station supports backing up your documents to local or remote QNAP NAS.



The new image editor - your handy tool for creating beautifully illustrated notes

Making appealing documents is no longer an issue, Notes Station has a built-in highly-automated layout editor, so you can easily transform text content into beautiful notes. In addition, you can also quickly place highlights on a picture and do simple image editing.

Tagging and My Favorites - organizing your important notes

In addition to elegant notes management and powerful search capabilities, Notes Station also provides a tagging feature. You can add tags to notes and search for the tags for quicker access. Additionally, you can also favorite often-used notes for easy access.

Public links

If you need to share with non-NAS users, Notes Station also has a public link feature. With a few steps, users can make Notes Station a message publishing platform. Users can also enable password protection while transmitting private messages, in order to avoid information leaking.







Qfiling Beta

Organizing files is now automatic and efficient

Organizing an ever-increasing collection of files and data that are distributed across a vast number of folders can be difficult and time consuming. With Qfiling, you can automatically organize and sort files by simply selecting the desired sorting criteria.

Schedule Background Batch Processing

Customize a schedule for performing automatic sorting and organization of your files in the background. Use checksums to ensure that the files are accurately moved from the source to the target.

Flexible Source Selection and Clean-up During File Transfer

Besides automatic sorting and organization of your files on the local NAS, you can also use Qfiling to copy files meeting specific criteria from external devices or a remote NAS to the local NAS. You can also perform a clean-up during the transfer, killing two birds with one stone.





To use Qfiling and its related features, download Qfiling and the Qsirch add-on from the App Center. Hardware requirements: x86-based models with at least 2GB RAM.

Set sorting conditions for rapid file organization

Qfiling works with selected types of frequently-accessed files such as images, music. videos, and documents. Simply set an automatic filing path, and you can rapidly transfer specific types of files to a designated target in separate folders. Advanced filing criteria may be set to ensure that filing is in done a manner most suited to the file type, and your database is instantly organized.

Photos

Organizing photos can be a chore. You can now customize the way your photos are organized by setting criteria such as: camera brand, camera model, shooting date, IPTC keywords, file extension, etc.

Video

Qfiling has an advanced video filing feature for filing videos with .srt subtitle files of the same name together.

Documents

PDF and Microsoft Office files can be sorted based on their authors. You can also sort documents based on their types, such as Word, PowerPoint, Excel, etc.

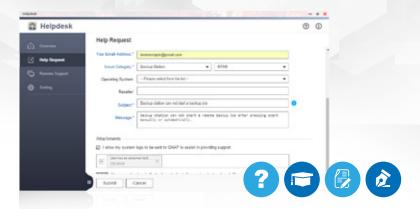
Music

Music files can be sorted and organized based on criteria such as album, artist, album artist, genre, year of publication, etc.



Instant technical support Helpdesk 1.0

Use the built-in Helpdesk app to instantly report issues and to enable QNAP support engineers to securely and remotely troubleshoot your NAS over an encrypted remote connection. Every NAS sold represents QNAP's commitment and promise to provide rapid and reliable responses to feedback and questions.

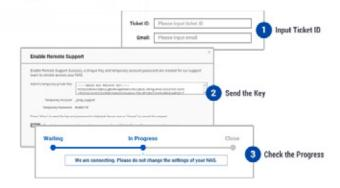


Secure remote support services

Once our support team confirms your remote connection request, you can enable the remote support service*. QNAP Helpdesk will automatically create a support service account to allow the support team to remotely connect to your NAS over a dedicated, recorded, and encrypted connection (256-bit SSL). This helps us resolve your issues quickly without compromising data security.



Please read the Helpdesk Terms of Service before enabling the remote support service.



Instantly send support requests and receive responses within 24 hours*

Helpdesk** lets you send support requests directly to the QNAP support team and automatically collects the necessary information for troubleshooting, including firmware version, RAID configuration, system events and logs. The automatically collected information helps us understand the problems you face.



*Response times may vary due to time zones and national holidays.

** Install the Helpdesk app from the App Center if you are using an earlier firmware version of QTS.

Expand storage capacity easily

The TS-x31XU series supports online capacity expansion by connecting a QNAP expansion enclosure for storing rapidly-growing data, especially ideal for storage-intensive applications such as video surveillance, data archiving, TV broadcast storage, and more. You can gradually expand the storage on demand, and use the QTS Storage Manager to easily handle the NAS capacity expansion and storage expansion enclosure management. With the support of QJBOD Express (JBOD enclosures roaming)*, you can just connect a large capacity QNAP expansion enclosure to the NAS, and migrate data to another NAS through the JBOD enclosure without network connectivity.







*RAID groups of storage pools cannot cross multiple enclosures.

**You can create a volume over 16TB, but its storage space cannot be expanded. Volumes smaller than 16TB can only be expanded up to 16TB by using online capacity expansion. For the best use of storage space on your NAS, please create multiple volumes.

Customize Your NAS for Endless Possibilities

Release the NAS potential with App Center

The built-in App Center provides various install-on-demand apps developed by QNAP and third-party developers, including tools for backup/sync, business, content management, communications, download, entertainment, and much more. It is also a centralized location for managing & updating installed apps, allowing you to directly update applications once newer versions are released.





Photo Station

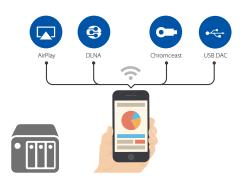
You can easily upload photos, create albums, change the display mode, set up slideshows, tag photos, add descriptions, and set up sharing through email, social networking sites or a sharing link.





DLNA, Airplay, Chromecast

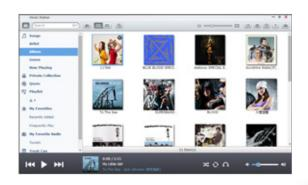
The NAS supports multiple streaming playback protocols and modes, enabling users to easily stream files to various multimedia playback devices. You can utilize the browser-based File Station, Music Station, Photo Station or Video Station to stream the files via these stations to various devices. You can also utilize your smart phone or tablet to stream video files to DLNA, AirPlay and Chromecast compatible devices and music files to Bluetooth and USB devices.





Music Station

The Music Station allows you to play stored music on the PC and mobile devices via the Internet, acting as your personal music cloud. With the Internet, you can enjoy all your music on your NAS anywhere.



Computer Utilities to Boost Your Productivity

Ofinder Pro

Qfinder Pro helps you find and access a QNAP NAS in the LAN and can be used to generate thumbnails for media files in advance of file upload, accelerating media file processing and saving NAS resources

Available for Windows® 、 Mac 、 Linux O.S. and Chrome browser.



If you're finding it difficult to connect your NAS to a Chromebook™, Qfinder for Google Chrome™ allows you to quickly find and connect to a QNAP NAS over LAN. Just download Qfinder from the Chrome™ Web Store and enjoy easy access to your QNAP NAS.

NetBak Replicator

The QNAP NetBak Replicator is free for anyone with a QNAP NAS and helps you easily back up files from Windows® PC.

Available for Windows®



myQNAPcloud Connect

myQNAPcloud Connect is a VPN application designed for all Windows users and supports all VPN options to connect to a QNAP NAS (including L2TP / IPsec, PPTP and OpenVPN). By installing and setting up myQNAPcloud Connect, you will be able to connect to the QNAP NAS and easily manage files with dragand drop actions.

Available for Windows®



Qsync

Qsync synchronizes files across multiple computers and supports Windows and Mac. It creates a specific "Qsync folder" in your devices that you can simply drop files in, and synchronizes the files to all your devices linked to the QNAP NAS.

Available for Windows® and Mac O.S.



THE THE PERSON NAMED IN COLUMN 1 AND THE PERSON NAMED IN COLUMN 1

Qsnap

Qsnap is a handy utility assisting you to quickly capture screenshots on your PC, and easily edit, save, and share, enabling quick note-taking or productive communication in your work and leisure

Available for Windows®

Conveniently Access Your NAS From Your Mobile Devices



Ofile

Remotely upload / download, share, manage, and stream files from your QNAP NAS and synchronize files between the NAS and your mobile device.





Qphoto

Browse your photo collection using a timeline, thumbnails, or a detailed list view.



Qmanager

Monitor your system information, check backup tasks, system events, and manage services.



Ovideo

Download and play videos on the NAS or share your videos with other.



Omusic

Browse and play your music collection on your QNAP NAS by song, artist, album, or folder.



Qget

Conveniently review and manage all of your download tasks (including running, pausing and removing tasks).



Onotes

Jot down and share your ideas wherever you are.



Vmobile

Remotely connect to and manage your IP Camera and playback your recordings in Surveillance Station.



Vcam

Directly record your surroundings using your mobile device's camera to your NAS anywhere you go without having to purchase professional IP cameras.



Hardware Specifications and Accessories

- 1 Power Button
- 2 LEDs: Status, LAN, USB
- **3** 2 x GbE
- 4 2 x 10GbE SFP+
- **5** Console Port (Maintenance)
- 6 PCle Expansion Slot
- **7** 4 x USB 3.0



Ordering P/N	TS-431XU-2G	TS-431XU-RP-2G	TS-831XU-4G	TS-831XU-RP-4G	TS-1231XU-4G	TS-1231XU-RP-4G
Processor	Annapurna Labs Alpine AL-314 quad-core 1.7 GHz ARM® Cortex-A15 CPU					
Hardware Encryption Accleration	✓					
System Memory	2GB DDR3	3 (1 x 2GB)	4GB DDR3 (1 x 4GB)			
Maximum Memory	16GB (2 x 8GB)					
Memory Slots	2 x SODIMM DDR3 (Note: For dual-DIMM configurations, you must use a pair of identical DDR3 RAM modules.)					
Flash Memory			512	MB		
Drive Type	4 x 3.5"/2.5" SATA 6Gb/s HDDs/SSDs		8 x 3.5"/2.5" SATA 6Gb/s HDDs/SSDs		12 x 3.5"/2.5" SATA 6Gb/s HDDs/SSDs	
10GbE LAN	2 x 10 Gigabit SFP+ LAN Port					
GbE LAN	2 x Gigabit RJ45 LAN Port					
USB	4 x USB 3.0 ports					
PCIe Slot	1 x PCIe Gen2 (x2)					
LED	Status/Power, LAN, HDD 1-4		Status/Power, LAN, HDD 1-8		Status/Power, LAN, HDD 1-12	
Button	Power, Reset					
Other	Kensington security slot ⋅ console port					
Dimension (H x W x D)	44 x 439 x 499 mm 1.73 x 17.28 x 19.65 inch		89 x 482 x 534 mm 3.5 x 18.98 x 21.02 inch		"89 x 482 x 534 mm 3.5 x 18.98 x 21.02 inch	
Weight	Net: 7.63 kg (16.82 lbs) Gross: 11.60 kg (25.57lbs)	Net: 7.63 kg (16.82 lbs) Gross: 11.60 kg (25.57lbs)	Net: 11.02 kg (24.29 lbs.) Gross: 19.26 kg (42.46 lbs.)	Net: 11.02 kg (24.29 lbs.) Gross: 19.26 kg (42.46 lbs.)	Net: 16.14 kg (35.58 lbs.) Gross: 18.98 kg (41.84 lbs.)	Net: 16.14 kg (35.58 lbs.) Gross: 18.98 kg (41.84 lbs.)
Operating Temperature	0~40°C					
Relative Humidity	5~95% RH non-condensing, wet bulb: 27°C					
Noise Level	37.7	38.3	41.3	48.3	41.6	47.6
Power Consumption	HDD standby: 22.43 In operation: 36.97	HDD standby: 36.05 In operation: 51.16	HDD standby: 24.72 In operation: 52.78	HDD standby: 37.15 In operation: 64.36	HDD standby: 36.31 In operation: 77.32	HDD standby: 48 In operation: 88.27
Power	ATX 240W, Input: 100V-240V ~ / 3.5A, 47Hz-63Hz	ATX 250W, 100-240V AC, 5A-2.5A, 50Hz-60Hz	ATX 240W, Input: 100V-240V ~ / 3.5A, 47Hz-63Hz	ATX 250W, 100-240V AC, 5A-2.5A, 50Hz-60Hz	ATX 240W, Input: 100V-240V ~ / 3.5A, 47Hz-63Hz	ATX 250W, 100-240V AC, 5A-2.5A, 50Hz-60Hz
Fan	2 x 4cm system fan (12V DC)		2 x 7cm system fan (12V DC)			

Accessories

710003301103						
		Ordering P/N	Description			
Expansion Unit		UX-1200U-RP	QNAP 12-bay expansion unit Dimension (H x W x D): 185.2 x 298.2 x 235.4 mm / 7.29 x 11.74 x 9.27 inch Net Weight: 7.3 kg / 16.08 lbs			
		UX-800U-RP	QNAP 8-bay expansion unit Dimension (H x W x D): 185.2 x 210.6 x 235.4 mm / 7.29 x 8.29x 9.27 inch Net Weight: 5.1 kg / 11.24 lbs			
Expansion Card -		LAN-10G1SR	Single-port 10GbE SFP+ NIC			
		LAN-1G2T	Dual-Port Gigabit NIC			
Memory	00.00	RAM-8GDR3-SO-1600	8GB DDR3-1600 SO-DIMM			
	00.00	RAM-4GDR3-SO-1600	4GB DDR3-1600 SO-DIMM			
	00.00	RAM-2GDR3-SO-1600	2GB DDR3-1600 SO-DIMM			
	9	CAB-DAC15M-SFPP-A02	1.5M SFP+ 10GbE 高速線纜 DAC (Twinaxial Direct Attach Cable)			

Software Specifications

QTS 4.3 (embedded Linux)

Power Management · Wake on LAN

- · Internal hard drive standby mode
- Scheduled power on/off
 Automatic power on after power recovery
 USB and network UPS support with SNMP
- management

- · QNAP flexible Volume/LUN with thin provisioning and space reclaim
- · Volume types: RAID 0/1/5/6/10, + hot spare, single, IBOD
- Supports storage pools
- Online volume expansion & storage pool expansion
 Online RAID capacity expansion and online RAID
- level migration SMART data migration
- Storage expansion via max 2 QNAP UX-500P/UX-800P expansion units
- JBOD enclosure roaming
- SSD read-only/read-write cache
- Bad block scan, recovery, and hard drive S.M.A.R.T.
- Bitmap support

Supported Client OS

- · Windows 7 (32/64-bit), Windows 8 (32/64-bit),
- Server 2003/2008 R2/2012/2012R2,
- Apple Mac OS X,Linux & UNIX

Supported Browsers

- · Microsoft Internet Explorer 10+,
- · Mozilla Firefox 8+.
- Google Chrome

- Internal Hard Drive: EXT4
- · External Hard Drive: EXT3, EXT4, NTFS, FAT32, HFS+

- TCP/IP (IPv4 & IPv6: Dual Stack)*
- NICs with jumbo frame (failover, multi-IP settings, port trunking/NIC teaming)
- · Service binding based on network interfaces
- · Squid Proxy server
- · Proxy client
- DHCP client, DHCP server
- Protocols: CIFS/SMB, AFP (v3.3), NFS(v3), FTP, FTPS, SFTP, TFTP, HTTP(S), Telnet, SSH, iSCSI, SNMP, SMTP, and SMSC
- UPnP & Bonjour Discovery
- · USB Wi-Fi Adapter Support

- Syncs files across multiple devices with SSL support
 Selective synchronization for only syncing specific
- · Use team folders as a file center for greater team collaboration (maximum sync tasks:32)
 Shares files by links via e-mail
- · Policy settings for conflicting files and file type filter
- Version control: up to 64 versions.
- Incremental synchronization for HDD space saving
 Unified privilege management

- Unified configuration management
 Supports central configuration mode
- Supports remote erase / restore
 Supports shared folders sync
- · Supports Windows & Mac OS

Access Right Management

- Batch user creation
 Import/Export users

- User quota management
 Local user access control for CIFS, AFP, FTP, and WebDAV
- Application access control for Photo Station, Music Station, Video Station, and File Station
- Subfolder permissions support for CIFS/SMB, AFP, FTP, and File Station management

Web Administration

- Movable Icons and personalized desktop
- Smart toolbar and dashboard for neat system status display

- Smart fan Control
- Dynamic DNS (DDNS)SNMP

- Resource monitor
 Network recycle bin for file deletion via CIFS/SMB, AFP, and File Station
- Automatic Cleanup
- Comprehensive logs (events & connection)
 Syslog client/server
- · System settings backup and restore
- Restore to factory default
- · Mobile app: Qmanager for remote system monitoring & management

- Security
 Network access protection with auto-blocking: SSH,
- Telnet, HTTP(S), FTP, CIFS/SMB, AFP CIFS host access control for shared folders
- FIPS 140-2 validated AES 256-bit volume-based and shared folder data encryption*
 AES 256-bit external drive encryption*

- Importable SSL certificates
- Instant alert via E-mail, SMS, beep,and push service
- 2-step verification
- · Data encryption functions may be unavailable in accordance with the legislative restrictions of some countries

Domain Authentication Integration

- · Microsoft Active Directory (AD) & Domain Controller
- LDAP server, LDAP client
- Domain users login via CIFS/SMB, AFP, FTP, and File Station

- · File sharing across Windows, Mac, and Linux/UNIX
- Windows ACI
- Advanced folder permissions for CIFS/SMB, AFP,
- · Shared folder aggregation (CIFS/SMB)

Web Administration

- · Movable Icons and personalized desktop
- · Smart toolbar and dashboard for neat system status display
- Smart fan Control
- Dynamic DNS (DDNS) · SNMP
- · Resource monitor
- Network recycle bin for file deletion via CIFS/SMB, AFP, and File Station
- Automatic Cleanup
- File Type Filter Comprehensive logs (events & connection)
- Syslog client/serverSystem settings backup and restore
- · Restore to factory default
- · Mobile app: Qmanager for remote system monitoring & management

- File sharing across Windows, Mac, and Linux/UNIX
- · Windows ACL
- · Advanced folder permissions for CIFS/SMB,
- · Shared folder aggregation (CIFS/SMB)

Multilingual Support
• Chinese (Traditional & Simplified), Czech, Danish, Dutch, English, Finnish, French, German, Greek, Hungarian, Italian, Japanese, Korean, Norwegian, Polish, Portuguese (Brazil), Romanian, Russian, Spanish, Swedish, Thai, Turkish

mvONAPrloud Service

- · Private cloud storage and sharing

- Free host name registration (DDNS)
 Supports myQNAPdoud SSL certificates (DDNS)
 Auto router configuration (via UPnP)
 Web-based file manager with HTTPS 2048-bit encryption
- encyption
 CloudLink for remote access without any
 complicated router setup
 myQNAPcloud connect for easy VPN connection
 (Windows VPN utility)

- FTP over SSL/TLS (Explicit)
- FXP support
- · Passive ftp port range control

Surveillance Station

- Supports over 3,000 IP cameras
 Includes 2 free camera licenses, up to 30 camera
- channels via additional license purchase Instant playback to check recent events
- · Online editing to edit cameras during live view Visual aid by e-map
 Playback and speed control using the shuttle bar
- Video preview on playback timeline
 Intelligent video analytics (IVA) for advanced video

- Surveillance client for Mac
 Mobile surveillance app: Vmobile (iOS and Android)
 Mobile recording app: Vcam (iOS and Android)

AirPlay & Chromecast

- Streams videos, photos and music from NAS to Apple TV or Chromecast via File Station, Music Station, Photo Station, Video Station or mobile app
- (Ofile, Qmusic, Qphoto or Qvideo). Note: Media Streaming add-on app from the App Center is required

- · Show photos by thumbnails, list, timeline, or folder
- Supports virtual/smart albums
 Validity control for sharing albums
- Tag photos with text, colors, and ratings
 Slideshows with background music and different
- transition effects
- uan stuori enects
 Geotag photos and display them on Google maps
 Advanced search by tags, metadata, etc
 Supports uploading photos/videos to Picasa, Flickr,
 Weibo, YouTube · Share slideshows links to social websites or by
- email
- · Supports Facebook friends login Backup/Restore album configuration

- Backup Station
 Remote replication server (over rsync)
- Real-time remote replication (RTRR) to another QNAP NAS or FTP server
- Works as both RTRR server & client with bandwidth control
- Real-time & scheduled backup
- Backup versioning for RTRRSnapshot support for RTRR/Rsync
- · Encryption, compression, file filter, and transfer rate
- limitation
- Encrypted replication between QNAP NAS servers
 Desktop backup with QNAP NetBak Replicator for
- Apple Time Machine backup support
 Data backup to multiple external storage devices
- Synchronizes with cloud storage: Amazon S3, ElephantDrive, Dropbox, and Google Drive • Third party backup software support: Acronis True Image, Arcserve backup, emc retrospect, Symantec

Backup Exec, etc.

- Supports mounting a Cloud Drive (such as Google Drive, Dropbox, Microsoft OneDrive, Amazon Cloud
- Drive, Yandex Disk and Box).
- Supports mounting remote shared folders through FTP, WebDAV or Microsoft networking (SMB/CIFS) Supports opening documents via Office Online, Google Docs or Chrome Extension (Edit Office files
- in Google Docs, Sheets, and Slides) Supports ISO Mounting (Up to 256 ISO Files)
- Supports thumbnail display of multimedia files Supports sharing download links and upload links
- Supports sharing to other NAS users
 Drag-n-drop Files via Chrome and Firefox Browsers
- Photo, music, and video preview and playback
- File Compression (ZIP or 7z)
 Supports displaying subtitles (*.SRT, UTF-8 format) Supports slideshow playback in media viewer Mobile App: Qfile for file browsing and

VPN Client

• Secure remote access: PPTP > L2TP/IPsec & OpenVPN VPN services

Max number of clients: 30

 Supported VPN protocols: PPTP & OpenVPN PPTP Authentication: PAP, CHAP, MS-CHAP, MS-

- PPTP Encryption: None, AES 40/128 bit, AES 256 bit
 OpenVPN Encryption: None, AES 40/128 bit, AES
- Transmission package monitor
- OpenVPN port control
 OpenVPN link compression

- PC-less BT, FTP/FTPS, and HTTP/HTTPS, Thunder,
- FlashGet and qqdl download (up to 500 Tasks)
 BT download with Magnet Link and PT support
- · Scheduled download and bandwidth control RSS subscription and download (broadcatching)
- Proxy support for BT download

 Mobile app: Qget for downloads browsing and management

- Storage Plug & Connect

 Creating and mapping shared folders by QNAP Windows Qfinder Pro
- Creation of and connection to iSCSI target/LUN

· Audio and video sharing for Windows & Mac iTunes

- Container Station
 Supports LXC and Docker
 Supports CPU/Memory management
 Download applications from the built-in Docker
- Hub Registry
 Supports one-click installation, container export/ import & console mode Supports mounting NAS shared folders and data-
- only containers
- Supports auto port forwarding
 Supports auto-start containers
- Supports downloading Docker certificates
- **DLNA Serve** · Supports DLNA/UPnP TVs and players such as PlayStation 4 and Xbox One
 Supported audio formats: AIFF, APE, DSD (DSF,
- DFF), FLAC, M4A, M4A Apple Lossless (ALAC), MP3, OggVorbis, WAV (PCM, LPCM), WMA, WMA PRO,
- · Support CUE indexing file for APE, FLAC audio

- *DRM-protected content is not supported.
- iSCSI target with multi-LUNs per target (Up to 256 targets/LUNs combined)
- Supports LUN mapping & masking
 Online LUN capacity expansion
- Support for SPC-3 persistent reservation
 Supports MPIO & MC/S · iSCSI LUN backup, one-time snapshot, and
- restoration iSCSI connection and management by QNAP
- Windows Qfinder Pro Virtual disk drive (via iSCSI initiator)

· Max No. of virtual disk drives: 8

- Video Station
 Supports virtual/smart collections Tag videos with text, color, and ratings
 Share video links to social websites or through
- Fort videos automatically into defined classifications
 Display movie posters from IMDB or user upload
 Supports displaying subtitles (*.SRT,*.ASS, *.SSA)
 Supports Facebook friends login

· Supports multi-zone video display · Mobile app: Qvideo for online video browsing and management

- · SMax number of printers: 3

· Supports custom video classification

· Supports Internet Printing Protocol · Print job display and management · IP-based and domain name-based privilege control

Official and community software add-ons such as Signage Station and Notes Station

4/8/12-bay Turbo NAS Series

75-x31XU

Cost-effective Quad-core NAS with Two 10GbE SFP+ Ports



QNAP Systems, Inc.

 $\label{temperature} TEL: +886-2-2641-2000\ FAX: +886-2-2641-0555\ Email: qnapsales@qnap.com\ Address: 3F, No.22, Zhongxing Rd., Xizhi Dist., New Taipei City, 221, Taiwan Taipei City, 221, Taipei City, 221, Taiwan Taipei City, 221, Taiwan Taipei City, 221, Taipei City, 221, Taipei City, 221, Taipei City, 221, Taiwan Taipei City, 221, Taipei Ci$

QNAP may make changes to specification and product descriptions at any time, without notice. Copyright © 2017 QNAP Systems, Inc. All rights reserved. QNAP® and other names of QNAP Products are proprietary marks or registered trademarks of QNAP Systems, Inc. Other products and company names mentioned herein are trademarks of their respective holders. Celeron is a trademark of Intel Corporation in the U.S. and/or other countries.

Netherlands (Warehouse Services) Email:nlsales@qnap.com

Email:nlsales@qnap.com TEL:+31(0)107600830

India

Email:indiasales@qnap.com

Germany

Email:desales@qnap.com TEL:+49-89-381562991

ııc

Email:usasales@qnap.com TEL:+1-909-595-2782

China

Email:cnsales@qnap.com.cn TEL:+86-400-628-0079

Thailand

Email:thsales@qnap.com TEL:+66-2-5415988



51000-024104-RS 201701 (EN) A